ALL INDIA SURVEY ON HIGHER EDUCATION

DATA CAPTURE FORMAT - II COLLEGES / INSTITUTIONS AFFILIATED/ RECOGNISED BY THE UNIVERSITY

YEAR: 2017 - 2018

As on 30th September 2017



Ministry of Human Resource Development Department of Higher Education New Delhi



		BLOCK 2A: BASIC INFORMATION	
1. * Na	ame of the College / Institution.	GOVT. ARTS & SCIENCE COLLEGE, KOZHINJAMPARA	Update Pre-filled Data
2. AI	SHE Code	C-8114]
3. (i)*	Postal Address Line 1	NATTUKAL (POST), PALAKKAD- 678554.]
(ii)	Postal Address Line 2	KERALA	
(iii)) City:	PALAKKAD]
(iv) *State:	Kerala]
(v)	*District:	Palakkad	
(vi) *Pin Code:	6 7 8 5 5 4	
(vi) Web site:	www.gasck.com]
(vi	ii) Total Area [In acre]:	16.34	
(ix) Total Constructed area [In sq m]:	9,050]
4. Yea	ar of Establishment 2005		
5. Col	lege Contact Details		
A.	(i) *Name of Principal: Dr. V .GEETHA		
	(ii) *Contact No: 0 9 4 4 6 4 9	6 2 8 4	
	(iii) E-mail id: principalgasck@gmail.com		
В.	(i) *Name of College Nodal Officer for AISHE:	RAMESH K	
	(ii) *Designation: Assistant Professor of Con	nmerce	

(iii) *Telephone No: 0 4 9 2 3 2 7 (with STD code)	2 8 8 3 (iv) Mobile:	0 9 4 4 6 1	3 0 3 0 3	
(v) *E-mail id: rameshkochappan@gmail.com				
6. (i) *Name of University to which Affiliated:	Calicut University, Thenhipalem, Mala	apuram]	
(ii) Name of other Universities to which Affiliated:				
(iii) *The Statutory body through which recognized:	University Grants Commission	In case of Others, please specify		
7. Year of Affiliation with University:	2005			
8. *(i) Location of the College/ Institution :	Rural O Urban			
(ii) Block/City/Town	ALAKKAD			
9. Geographical referencing: Latitude (in degree) 10.74051	Longitude (in degree)	76.816186	<u>Help</u>
[Values must contain minimum [Range: of 5 digits after the decimal point]	6 - 38]	[Range: 68 - 98]		
10. *Type of College/ Institution:	Affiliated College			
11. *Whether College is Autonomous :	🔿 Yes 💿 No			
12. *Management of College/ Institution:	State Government			
13. *(i) Is it a Specialized College/ Institution :	○ Yes ● No			
(ii) If Yes, then select any one:		In case of Others, please specify		
(iii) Whether the college is running only diploma leve	el course(s) :	No		
(iv) If Yes, then select any one type:				

. *Is it Evening Co	ollege/Institution:			0	Yes	۲	No			
5. *Whether the Co	ollege/Institution i	s exclusive	ly meant for girls:	0	Yes	۲	No			
5. (i) *Staff Quarter	r Available			0	Yes	۲	No			
			Category			N	umber			
ii	i) If Yes,	Teaching	Staff							
		Non Teac	hing Staff							
		Total								
. (i) *Does the Co	ollege / Institute h	as Studen	Hostel	۲	Yes	0	No			
(ii) If Yes, Numb	per of Hostel			1						
SI.NO.	1	Name of Ho	ostel		Hos	tel Ty	ре	In	take Capacity	No. of Students Residing
1	GOVT COLLEGE		JAMPARA HOSTE	LGir	ls Hostel			20		10
		BLO	CK 2B: DETAIL	S O	F PROC	GRAI	MMES C	FFERE	D BY THE COL	LEGE
List of Faculty & I	- 	BLO	CK 2B: DETAIL	S O	F PROC	GRAI	MMES C	OFFEREI		LEGE I is disabled, no entry is requir
-	Departments y Name		CK 2B: DETAIL	S O						
-	- 	Sl.no.		S 0			MMES C			
-	- 	Sl.no.	BIO-CHEMISTRY	S 0						
-	- 	Sl.no. 1 2	BIO-CHEMISTRY COMMERCE	S 0						
-	- 	Sl.no. 1 2 3	BIO-CHEMISTRY COMMERCE HINDI	S 0						
-	- 	Sl.no. 1 2 3 4	BIO-CHEMISTRY COMMERCE	S 0						
-	- 	Sl.no. 1 2 3	BIO-CHEMISTRY COMMERCE HINDI ENGLISH	S 0						
-	- 	Sl.no. 1 2 3 4 5	BIO-CHEMISTRY COMMERCE HINDI ENGLISH TAMIL	S O						

8 PHYSICAL EDUCATION

2. Regular Program Details [All programmes in which students are enrolled in the Institution are to be listed]

Faculty	Department	Level	Name of the Programme	Discipline/ Subject	Broad Discipline Group Category	Broad Discipline Group Name	Intake	Admission Criterion	Dura	urse ation Month	Туре	Examination System	through which	University through which approved
		Post Graduate	M.Sc Master of Science	Micro Biology	Science	Microbiolog y	12	Direct Adn		0	General	Semester	approved University Grants Commission	Calicut University, Thenhipale
		Under Graduate	B.Com Bachelor of Commerce	Finance	Commerce	Commerce	56	Direct Adn	1 3	0	General	Semester	University Grants Commission	Calicut University, Thenhipale
		Under Graduate	B.A Bachelor of Arts	Functional English	Arts	Arts	39	Direct Adn	n 3	0	General	Semester	University Grants Commission	Calicut University, Thenhipale
		Under Graduate	B.Sc Bachelor of Science	Micro Biology	Science	Science	31	Direct Adn	n 3	0	General	Semester	University Grants Commission	Calcutta University, Kolkata

Total number of Regular programmes

4

BLOCK 2C: STAFF INFORMATION

<u>Help</u>

Note:

PWD = Persons with Disability

Other Minority = Christians, Sikhs, Buddhists, Zorastrians (Parsis) and Jains

1. TEACHING STAFF

Kindly download TIF under "Download e-Forms" link after logging-in to AISHE and attach filed-in TIF in Block 2(I).

2. NON TEACHING STAFF

							Ν	lumber i	n Positic	n				
Staff Type	Group	Sanctioned Strength	Туре		neral egory		duled e(SC)		duled e(ST)	Back	her ward s(OBC)	Тс	otal	Remarks
				Total	Female	Total	Female	Total	Female	Total	Female	Total	Female	
			Total	1	1	1	0	0	0	2	2	4	3	
Non Teaching Staff Excluding Lib & Phy Education	0	_	PWD (out of Total)	0	0	0	0	0	0	0	0	0	0	
	Group C	5	Muslim Minority (out of Total)	0	0	0	0	0	0	0	0	0	0	
			Other Minority (out of Total)	0	0	0	0	0	0	0	0	0	0	
			Total	0	0	0	0	0	0	2	1	2	1	
Non Teaching Staff Excluding Lib & Phy Education	Group D	2	PWD (out of Total)	0	0	0	0	0	0	0	0	0	0	
	Group D	2	Muslim Minority (out of Total)	0	0	0	0	0	0	0	0	0	0	
			Other Minority (out of Total)	0	0	0	0	0	0	1	1	1	1	

			Total	0	0	0	0	0	0	1	0	1	0	
			PWD (out of Total)	0	0	0	0	0	0	0	0	0	0	
Contractual	Group C	1	Muslim Minority (out of Total)	0	0	0	0	0	0	0	0	0	0	
			Other Minority (out of Total)	0	0	0	0	0	0	0	0	0	0	
			Total	0	0	1	1	0	0	4	3	5	4	
Contractual	Crown D	F	PWD (out of Total)	0	0	0	0	0	0	0	0	0	0	
Contractual	Group D	5	Muslim Minority (out of Total)	0	0	0	0	0	0	0	0	0	0	
			Other Minority (out of Total)	0	0	0	0	0	0	0	0	0	0	
			Total	0	0	0	0	0	0	0	0	0	0	
Libron Ctoff	Group D	1	PWD (out of Total)	0	0	0	0	0	0	0	0	0	0	
Library Staff	Group D	1 M	Muslim Minority (out of Total)	0	0	0	0	0	0	0	0	0	0	
			Other Minority (out of Total)	0	0	0	0	0	0	0	0	0	0	

Total number of Non Teaching staff

Total number of females in Non Teaching staff

Total number of males in Non Teaching staff



BLOCK 2D: NUMBER OF STUDENTS ENROLLED IN THE COLLEGE / INSTITUTION

Note:

PWD =

Persons with Disability Christians, Sikhs, Buddhists, Zorastrians (Parsis) and Jains Other Minority =

Regular Course

Faculty	/]	Departm	nent										
									N	umber	of Stu	dents	Enrolle	ed			
Level	Programme	Broad Discipline Group Name	Discipline / Subject	Туре	Year	Category	Ger	ieral	S	С	S	Т	OE	BC	То	tal	Remarks
			,				Total	Girls	Total	Girls	Total	Girls	Total	Girls	Total	Girls	
						Total	1	1	1	1	1	1	9	8	12	11	
Post Graduate M	M.ScMaster of					PWD (out of Total)	0	0	0	0	0	0	0	0	0	0	
	Science	Microbiology	Micro Biology	General	1	Muslim Minority (out of Total)	0	0	0	0	0	0	6	6	6	6	
						Other Minority (out of Total)	0	0	0	0	0	0	1	0	1	0	
						Total	3	3	2	1	0	0	7	7	12	11	
De et Cre duete	M.ScMaster of	Minushialasu	Miere Dielemy	Canaral		PWD (out of Total)	0	0	0	0	0	0	0	0	0	0	
Post Graduate	Science	Microbiology	Micro Biology	General	2	Muslim Minority (out of Total)	0	0	0	0	0	0	5	5	5	5	
					Othe	Other Minority (out of Total)	1	1	0	0	0	0	1	1	2	2	

						Total	8	6	9	7	3	3	36	30	56	46	
Under	B.ComBachelor of	Commorco	Finance	General	1	PWD (out of Total)	0	0	0	0	0	0	1	1	1	1	
Graduate	Commerce	Commerce	Finance	General		Muslim Minority (out of Total)	0	0	0	0	0	0	5	4	5	4	
						Other Minority (out of Total)	0	0	0	0	0	0	3	1	3	1	
						Total	11	4	8	6	2	1	36	23	57	34	
Under	B.ComBachelor of	Commerce	Finance	General	2	PWD (out of Total)	0	0	0	0	0	0	1	0	1	0	
Graduate	Commerce	oommeree	Tindhoc	Ceneral	2	Muslim Minority (out of Total)	0	0	0	0	0	0	7	5	7	5	
						Other Minority (out of Total)	0	0	0	0	0	0	3	1	3	1	
						Total	14	7	9	7	3	3	35	31	61	48	
Under	B.ComBachelor of	Commerce	Finance	General	3	PWD (out of Total)	0	0	0	0	0	0	2	1	2	1	
Graduate	Commerce		- Tindrioo	Conordi	Ŭ	Muslim Minority (out of Total)	0	0	0	0	0	0	4	3	4	3	
						Other Minority (out of Total)	0	0	0	0	0	0	3	3	3	3	

						Total	5	3	5	4	1	1	28	24	39	32	
Under	B.ABachelor of	Arts	Functional English	General	1	PWD (out of Total)	0	0	0	0	0	0	0	0	0	0	
Graduate	Arts	AITS		General		Muslim Minority (out of Total)	0	0	0	0	0	0	4	4	4	4	
						Other Minority (out of Total)	0	0	0	0	0	0	5	2	5	2	
				Total	3	2	5	5	2	1	26	21	36	29			
Under	B.ABachelor of	Arts	Functional English	General	2	PWD (out of Total)	0	0	0	0	0	0	1	0	1	0	
Graduate	Arts	110		Conordi	2	Muslim Minority (out of Total)	0	0	0	0	0	0	4	4	4	4	
						Other Minority (out of Total)	0	0	0	0	0	0	1	1	1	1	
						Total	5	2	5	4	1	1	19	17	30	24	
Under	B.ABachelor of	Arts	Functional English	General	3	PWD (out of Total)	0	0	0	0	0	0	0	0	0	0	
Graduate	Arts			Conoral		Muslim Minority (out of Total)	0	0	0	0	0	0	5	5	5	5	
						Other Minority (out of Total)	0	0	0	0	0	0	5	5	5	5	

						Total	4	1	5	3	3	2	19	16	31	22	
Under	B.ScBachelor of	Science	Micro Biology	General	1	PWD (out of Total)	0	0	0	0	0	0	0	0	0	0	
Graduate	Science	Science	мсто вююду	General		Muslim Minority (out of Total)	0	0	0	0	1	1	6	6	7	7	
						Other Minority (out of Total)	0	0	0	0	0	0	1	0	1	0	
						Total	2	0	6	5	1	1	23	20	32	26	
Under	B.ScBachelor of	Science	Micro Biology	General	2	PWD (out of Total)	0	0	0	0	0	0	0	0	0	0	
Graduate	Science	Science	Micro Biology	General	2	Muslim Minority (out of Total)	0	0	0	0	1	1	6	5	7	6	
						Other Minority (out of Total)	0	0	0	0	0	0	3	3	3	3	
						Total	4	3	6	5	0	0	21	15	31	23	
Under	B.ScBachelor of	Science	Micro Biology	General 3	3	PWD (out of Total)	0	0	0	0	0	0	0	0	0	0	
Graduate	Science		Micro Diology	General		Muslim Minority (out of Total)	0	0	0	0	0	0	8	6	8	6	
						Other Minority (out of Total)	0	0	0	0	0	0	3	2	3	2	

Total number of students enrolled in the department

Total number of girls enrolled in the department

tment	397
nt	306
nt	91

Total number of boys enrolled in the department

Foreign Students Enrollment

Whether Foreign Students are enrolled in the College O Yes O No

Out of the total student enrollment, number of foreign students

Country	Level	Programme	Broad Discipline	Discipline / Subject	Number of Stu	dents Enrolled
,			Group Name		Total	Girls

BLOCK 2E: EXAMINATION RESULTS


<u>Help</u>

(Number of Students passed / awarded degree during the year 1st October, 2016 to 30th September, 2017)

Regular Mode

Level	Programme	Broad Discipline Group	Discipline / Subject	Students A	umber of oppeared in Year	Students	umber of Passed / d Degree	Out of Total, Number of Students Passed with 60% or above	
		Name		Total	Girls	Total	Girls	Total	Girls
Post Graduate	M.ScMaster of Science	Microbiology	Micro Biology	11	11	11	11	11	11
Under Graduate	B.ComBachelor of Commerce	Commerce	Finance	57	38	44	35	27	26
Under Graduate	B.ABachelor of Arts	Arts	Functional English	27	23	24	23	15	15
Under Graduate	B.ScBachelor of Science	Science	Micro Biology	25	22	21	20	10	10

Total Number of Students Appeared in Final year Examination Total Number of Students Passed / Awarded Degree in Regular Mode Total Number of Girls Passed / Awarded Degree in Regular Mode Total Number of Boys Passed / Awarded Degree in Regular Mode



BLOCK 2F: FINANCIAL INFORMATION

(During Financial year 2016 - 2017)

INCOME											
S. No.	Items	Amount converted in thousands	Amount in absolute Rupees								
1	Grants Received from										
(i)	University Grants Commission	0	0								
(ii)	Distance Education Council	0	0								
(iii)	Other Central Government Departments	0	0								
2	Grants Received from State Government	14,129.015	14,129,015								
3	Grants Received from University	0	0								
4	Grants Received from Local Bodies	0	0								
5	Donations	501.58	501,580								
6	Tuition Fee	63.1	63,100								
7	Other Fees	104.725	104,725								
8	Interests	4.036	4,036								
9	Sale of Application Form	6.85	6,850								
10	Other Income	0	0								
11	Total	14,809.306	14,809,306								

EXPENDITURE										
S. No.	Items	Amount converted in thousands in thousands	Amount in absolute Rupees							
1	Salary, Allowances & Retirement Benefits	14,588.631	14,588,631							
2	Buildings (Construction and Maintenance)	3,590	3,590,000							
3	Library & Laboratory	597.59	597,590							
4	Research Activities	0	0							
5	Scholarships	0	0							
6	Other Expenses	6,154.415	6,154,415							
7	Total	24,930.636	24,930,636							

BLOCK 2G: INFRASTRUCTURE RELATED DATA

Please tick mark in the box(es) against the infrastructure and enter the number wherever applicable, which is (are) available in the College / Institution.

Note:

NKN = National Knowledge Network

NMEICT = National Mission on Education through Information & Communication Technology

1.	Playground	\checkmark	1	15	5 Solar Power Generation	
2.	Auditorium	\checkmark	1	16.	6. Connectivity NKN	

<u>Help</u>

3.	Theatre		
4.	Library	\checkmark	1
(a)	Number of books		9,705
(b)	Number of Journals (Peer reviewed) subscribed		8
5.	Laboratory	\checkmark	1
6.	Conference Hall	\checkmark	1
7.	Health Center		
8.	Gymnasium/ Fitness Center	\checkmark	1
9.	Indoor Stadium		
10.	Common Room	\checkmark	1
11.	Computer Center	\checkmark	1
12	Cafeteria		
13.	Guest House		
14	Separate Common Room exclusively for Girls		
		-	

17.	Connectivity NMEICT	\checkmark
18.	Campus is differently abled friendly	\checkmark
19.	Grievance Redressal Mechanism	\checkmark
20.	Vigilance Cell	
21.	Equal Opportunity Cell	

BLOCK 2H: SCHOLARSHIPS, LOANS & ACCREDITATION

1. SCHOLARSHIPS & FELLOWSHIPS

A. Whether College / Institution maintains scholarships data:
Yes
No

		Num	ber of S	Students							
Category	Ger Cate	eral Scheduled gory Caste(SC)		Scheduled Tribe(ST)		Other Backward Classes(OBC)		Total		Remarks	
	Total	Female	Total	Female	Total	Female	Total	Female	Total	Female	
Total	13	6	6	5	1	1	92	85	112	97	
PWD (out of Total)	0	0	0	0	0	0	3	1	3	1	
Muslim Minority (out of Total)	0	0	0	0	0	0	44	43	44	43	
Other Minority (out of Total)	0	0	0	0	0	0	14	13	14	13	

		Nun	nber of	Students							
Category	Ger Cate	eral Schedu gory Caste(S				Scheduled Tribe(ST)		Other Backward Classes(OBC)		otal	Remarks
	Total	Female	Total	Female	Total	Female	Total	Female	Total	Female	
Total											
PWD (out of Total)											
Muslim Minority (out of Total)											
Other Minority (out of Total)											

2. EDUCATION LOANS


Whether College / Institution maintains education loans data: O Yes

No

			Numbe	er of Stu							
Category	General Scheduled Category Caste(SC)			Scheduled Tribe(ST)		Other Backward Classes(OBC)		Total		Remarks	
	Total	Female	Total	Female	Total	Female	Total	Female	Total	Female	
Total											
PWD (out of Total)											
Muslim Minority (out of Total)											
Other Minority (out of Total)											

3. ACCREDITATION

Whether Institution accredited: O Yes O No



BLOCK 2I: ATTACHMENTS

1. *Please attach Teacher Information Form

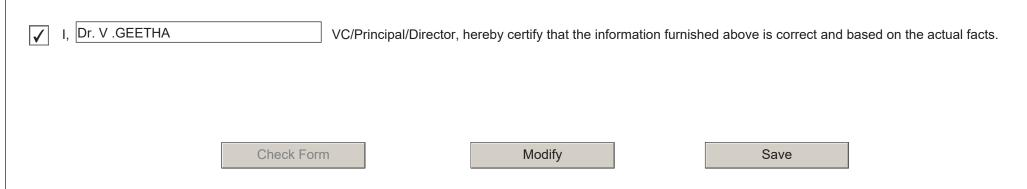
Browse

TIF_GOVT. ARTS & SCIENCE COLLEGE, KOZHINJAMPARA.pdf



BLOCK 2J: REMARKS

*UNDERTAKING



Note: After filling the complete form, please click on "Check Form" button. Form can be uploaded on the portal only when the message "Check Form Passed" appears on the screen.

Upload Procedure:

- 1. Login into AISHE web application (http://aishe.gov.in/) with your User ID and Password.
- 2. Select "Form Management" from left side menu and go to "Upload DCF" tab.
- 3. Browse the completed form and click the "Upload DCF" button.
- 4. Message "Form Uploaded Successfully" will be displayed on the screen.